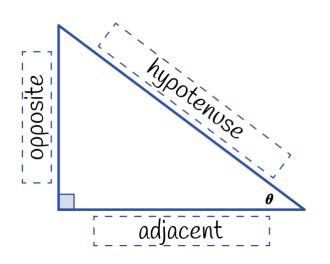
## **GUIDED NOTES: RIGHT-TRIANGLE TRIGONOMETRY**

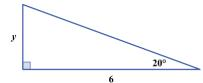


$$\sin\theta = \frac{opposite}{hypotenuse}$$

$$\cos\theta = \frac{adjacent}{hypotenuse}$$

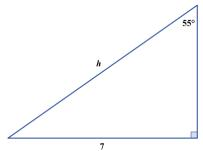
$$\tan \theta = \frac{opposite}{adjacent}$$

Find the Missing Side:



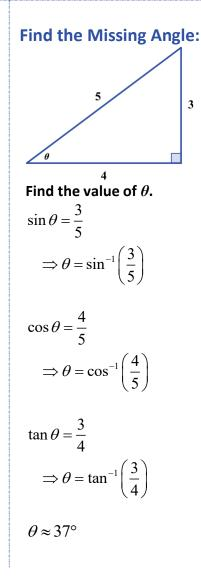
Find the value of y.

$$\tan (20^\circ) = \frac{y}{6}$$
$$\Rightarrow y = 6 \cdot \tan (20^\circ)$$
$$\Rightarrow y \approx 2.2$$



Find the value of *h*.

$$\sin(55^\circ) = \frac{7}{h}$$
$$\Rightarrow h = \frac{7}{\sin(55^\circ)}$$
$$\Rightarrow h \approx 8.5$$

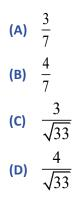


MATH ACT PREP, WEEK 10



## Find the Unknown Value Question 1

In right triangle  $\triangle ABC$ , where *B* is the right angle, the length of  $\overline{AB}$  is 8 inches, and  $\sin C = \frac{4}{7}$ . What is the value of  $\cos A$ ?



## **Question 2**

In  $\Delta JKL$ , shown in the figure below,  $\overline{KM} \perp \overline{JL}$ ,  $\overline{KL} = 40$  feet,  $\angle JKL$  is a right angle, and the measure of  $\angle KJL$  is 30°. What is the value of KM, in feet?

