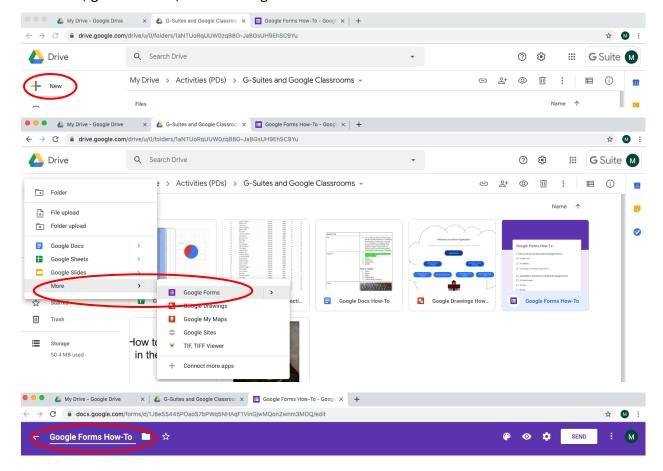
HOW TO CREATE GOOGLE FORMS

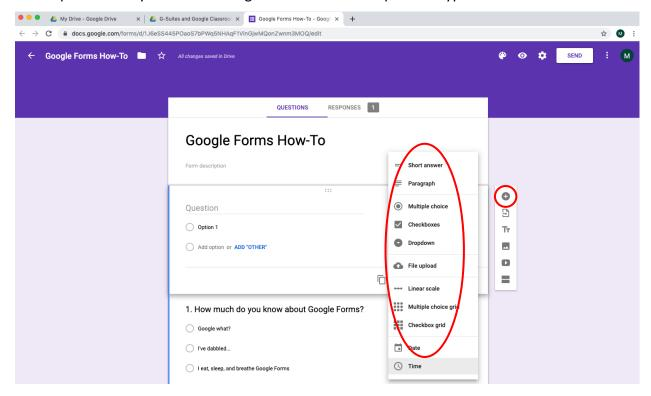
Following is the task list from the G-Suite & Google Classroom presentation with accompanying screenshots. Work through the list to familiarize yourself with Google Forms.

Task List

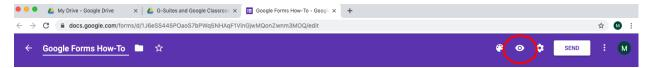
1. Click New, go to "more", choose Google Forms and title



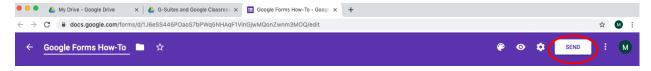
2. Add 5 questions of your choice using at least 3 different question types.



3. View Live form

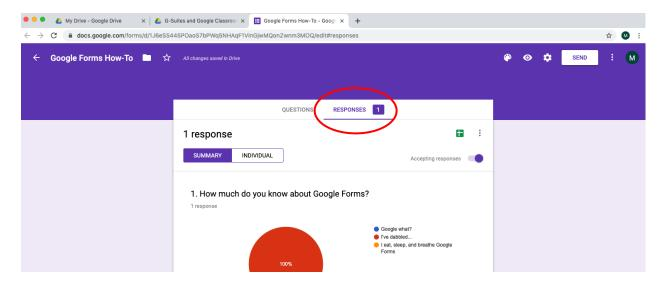


4. Share and have group members submit answers to form



5. View summary of responses





6. Create Spreadsheet and view responses

